

11118 Susguehanna Trail South Glen Rock, PA 17327

## STEWART CONNECTOR 37 SERIES UNSHIELDED UNIBODY PLUG ASSEMBLY INSTRUCTIONS


## Assembly steps 1 - 8:



Remove approximately 1 inch of Cable Jacket



Untwist the pairs and Straighten the Wires



Position Wires into Correct Configuration (586-B Shown)



Trim Wire Ends at 90°, Approx. 9/16" From Jacket




**Insert Wires Along Plug Top, Maintaining Correct Alignment** 



Inspect The Plug; Wires Should Be Visible from Plug Front



**Crimp Contacts and Strain Relief** 



**Construction Complete** 

Page 1 of 1 MN370053-A1